uso e manutenzione



motor division INNOCENTI

We are honoured and pleased to welcome you amongst the owners of a Lambretta 125 Special and appreciate your choice of our product.

The Lambretta 125 Special was designed and built in our works and has reached you after exacting checks and tests, thus ensuring the perfection and warranty of our product.

The life of your scooter depends very much on the care and maintenance you give it. We have here, briefly summarised some fundamental hints and instructions which we feel will help you in knowing and making the most of your new machine.

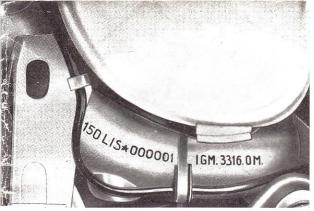
Remember we have created in this country and throughout the world a network of Authorized Lambretta Service Dealers, with trained personnel and fully equipped with tools and original spare parts to ensure the perfect functioning of your machine. Accept our advice and take advantage of their skill and expert knowledge at any time, bearing in mind that every member of this great Lambretta Organization is at your service.

We wish you « Bon voyage » and a wonderful time on your new Lambretin p.com 125 Special designed for you, the connoisseur.



ambrella 125 special


scooterhelp.com



OF THE SCOOTER

Fig. 1

Fig. 2



The frame and engine numbers, which serve to identify your scooter in accordance with the Rules and Regulations, are stamped as shown in figures 1 and 2. These numbers should always be quoted when terrep.com questing spare parts.

The sets of keys supplied with your scooter are for the main light switch in the centre of the handlebar facing the driver, see fig. 3, for the steering lock fitted under the left hand of the handlebar and for the luggage box situated in the central front rib of the frame (fig. 4). Each key has a number stamped on it and the same number is stamped on the lock or switch itself, so that in the case of loss, a remplacement can be obtained by quoting the appropriate number.



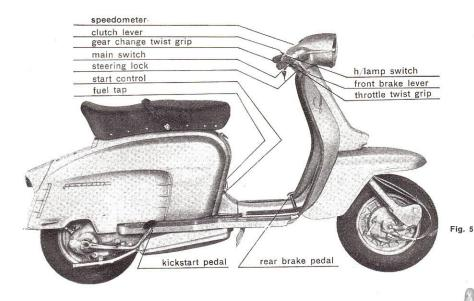


Fig. 3

Fig. 4





CONTROLS

Fig. 5. Shows the controls on your scooter. They are:

scooterhelp.com

On the handlebar

Right hand: front brake lever, throttle twist grip and headlamp beam switch with horn button.

Left hand: Clutch control lever and gear change control.

Centre: on top: speedometer and head-lamp; facing driver: main switch and steering lock. The main switch key has 4 positions; clockwise:

- (key vertical) machine at standstill - lights out;

day riding-lights out;

- night riding (in town) - pilot light, speedometer light and rear light on;

— night riding (in country areas) - headlamp, speedometer light and rear light on. The headlamp beam switch, with horn button, is fitted near to the right hand twist grip. In the first position, the key can be extracted from main switch.

Under left hand handlebar arm: steering lock.

To use steering lock, turn handlebar full lock to either of left and then turn key half a turn.

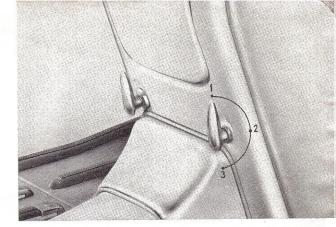
On the footboard

Right hand side: Rear brake pedal.

On the central frame rib under the front part of saddle

On Left hand side: 3-way fuel tap (open, reserve, closed) see fig. 6.

When machines is at stand-still, it is advisable to turn tap to closed position. The fuel tank contains a total of 1.9 galls. (8,5 Lt) of fuel. When riding, tap should be in open positive p.com and when you have to switch to reserve you still have 1½ pints (0,8 Lt) available (in other words a further 20 miles approximately).



- 1. Closed
- 2. Open
- 3. Reserve

Fig. 6

On Right hand side: start control. Turn start control lever 180° clockwise (this only when starting on a cold engine). Return to original positions as soon as engine is running steadily.

On right hand side of machine

scooterhelp.com

Kickstart pedal. Before kick starting, ensure that gear is in neutral, insert key into main switch, turning it to day riding position.

SERVICE INSTRUCTIONS

During running-in period

(first 900 miles) keep strictly to the following rules:

- use a mixture of 4 % oil (1 part in 25) **BP Energol two stroke** and good standard petrol;
- do not exceed the following speeds:

	1st gear	2nd gear	3rd gear	4th gear
miles per hour	12	19	24	34
km/h	20	30	40	55

- do not maintain these speeds for long periods;
- do not climb hills on full throttle;
- do not accelerate at full throttle;
- take great care not overheat your engine;
- take great care to have your machine fully serviced, as per the service schedule, at the correct time, by one of the authorized service agents.

Remember that the life of your scooter depends entirely on the running-in schedule being properly maintained.

Fuel - Fuel tank

After the running-in period, use mixture of 2 % oil (1 part in 50) BP Energol two stroke.

To reach the fuel tank filler cap:

- free the saddle hold by pressing on rear portion (see fig. 7);
- lift saddle forward and open lid frame on rib (see fig. 8).

The tank contains a total of 1.9 galls (8,5 Lt) of which $1^{1/2}$ pints (0,8 Lt) are reserve (for the fuel tap, see page 7).





Fig. 7

Fig. 8

Wheels

Tires 3.5-10.

Pressure: front 12 lbs per sq. inch (0,9 kg/sq.cm); rear 18 lbs per sq. inch (1,25 kg/sq.cm) with rider only; rear 32 lbs per sq. inch (2,25 kg/sq.cm) with pillion rider.

Wheels are interchangeable.




Fig. 9

To dismantle, lift machine on its stand. The necessary tools will be found in the luggage box (see page 14).

To dismantle the front wheel:

- unscrew the four dome nuts fixing rim to hub (care must be taken **not** to unscrew the other nuts);
- unscrew the two nuts holding hub to trailing links;
- slip wheel from links and hub, taking care not to pinch or bend the front brake and speedometer drive cables.

To dismantle the rear wheel:

- fit the wheel lift stand, supplied in kit, to the lug on crankcase (see fig. 9);
- unscrew the four dome nuts and slip wheel from hub.

To dismantle tire from rims:

- dismantle wheel (as above);
- ensure that tire is deflated;
- unscrew the four nuts holding the rims.



Brakes

Ensure that the brakes are kept regularly adjusted so that the wheel is completely free to rotate, but the braking effect begins immediately the lever or pedal is used. Adjustment is carried out by means of two adjusters (see fig. 10 and 11).


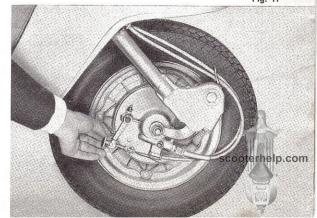



Fig. 10

Fig. 11






Clutch

Fig. 12

Fig. 13



Keep the clutch constantly adjusted, so that it begins to slip when the clutch lever is in the position shown on fig. 12. The adjustment is carried out by the comadjuster illustrated in fig. 13.

Headlamp adjustment

Check tire pressures (see page 9).

Place a vertical screen as shown in fig. 14.

Put the scooter under the normal load conditions.

Loosen the V screw shown on the headlamp, rotating it until the upper edge of the zone illuminated by the dipped beam coincides with the horizontal line traced on the screen.

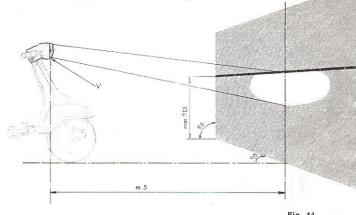


Fig. 14

Luggage box and tools

The luggage box is moulded into the central frame rib under the front part of the pual seat. A pair of keys for this box are supplied with the scooter (see page 4). In the luggage

box, a tool kit is supplied consisting of:

- 1 double ended box spanner 21 14 mm for the spark plug and wheels nuts;
- 1 10 mm allen spanner for oil plugs;
- 1 spanner 14 27 mm for rear wheel nut;
- 1 double ended spanner 8-10 mm,
- 1 screwdriver;
- 1 rear wheel lifting stand;
- 1 points file;
- 1 4 mm allen spanner for trunnion grub screws.

Starting - Running - Stopping

To start the scooter:

- place on centre stand;
- ensure that gear is in neutral;
- insert key into main switch and turn to position of day riding (see page 6);
- open fuel tap (see page 6);
- turn starting control lever Only when engine is cold (see page 7);
- keeping throttle to minimum, kick start machine;
- as soon as engine is turning over, give slight acceleration to warm up;
- if the starting control lever has been used, return to original position.



To move off:

- bring machine off its stand;
- with engine ticking over, pull clutch lever and put into 1st gear by rotating left twist grip;
- let clutch lever out slowly, accelerating engine gradually to maintain constant revolutions;
- continue to accelerate until you have reached the correct speed to change up to a higher gear.

To change gear:

- close throttle;
- pull clutch lever;
- insert next gear;
- let clutch lever out slowly, accelerating gradually at the same time;
- do not hesitate to change down, when wanting to appreciably reduce speed.

To stop engine:

- close throttle;
- pull clutch lever;
- put gear into neutral;
- cut out engine by turning main switch key to vertical position.



PERIODIC MAINTENANCE

Every 1250 miles (2000 km):

Brakes: check adjustment (see page 11).

Spark plug: check, clean electrodes with kit file and adjust gap to 0.020" (mm 0.5-0.6).

Lubrication:

Crankcase: re-establish level with oil BP Energol Gear Oil SAE 90. To do this, unscrew oil level and filler plugs, pour in oil until this begins to flow from level plug (see fig. 17).

Clutch cable knuckles
Gear change cable knuckles, twin lever
Rear brake knuckles
Front brake knuckles
Front brake com pin

Rear brake cam pin Handlebar control lever knuckles Rear brake pedal pin Lubricate with BP Energol Gear Oil SAE 90

Grease with BP Energrease A1

Every 2500 miles (4000 km):

Clutch control: check adjustment (see page 12).

Flywheel magneto contact breaker points: clean and set gap 1/64" (mm 0.35-0.45) we suggest that adjustment of this part is carried out by Authorized Service Agent.

Flywheel magneto cam oil pad:

Carburettor air filter: take out filter cartridge from air inlet box (see fig. 15-16), clean by shaking and blowing with low pressure air.

Do not wash in petrol.

We strongly recommend to rechange the filter cartridge every 6.500 miles (km 10.000).

Decarbonise cylinder, cylinder head, piston head and silencer.







Fig. 16

We strongly recommend that this work be carried out by an Authorized Service Agent.

Lubrication

Crankcase: drain oil completely through drain plug (see fig. 17) when the engine is warm.

Replace drain plug, unscrew filler and level plugs; pour in oil until this flows from the plug. Quantity of oil needed 11/4 pints of BP Energol Gear Oil SAE 90.


Speedometer drive box: grease with gun through nipple (about 1 gr) BP Energrease A1.

Front wheel bearings: grease with gun through nipples BP Energrease L3.

Front suspension knuckles: grease with gun through nipples BP Energrease A1.

Cleaning of scooter

- Wash engine with paraffin, using a brush. Dry with clean rags.
- Wash cellulosed and plastic parts with water, using a sponge. Dry with chamoise leather. Do not use petrol or petroleum, otherwise damage will result.

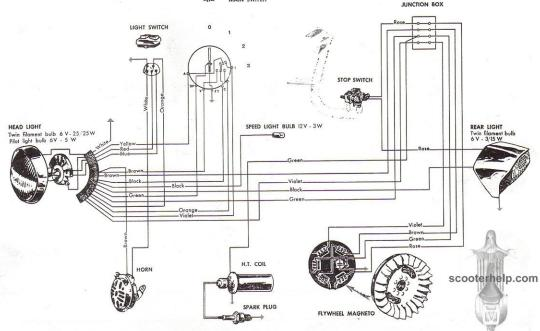


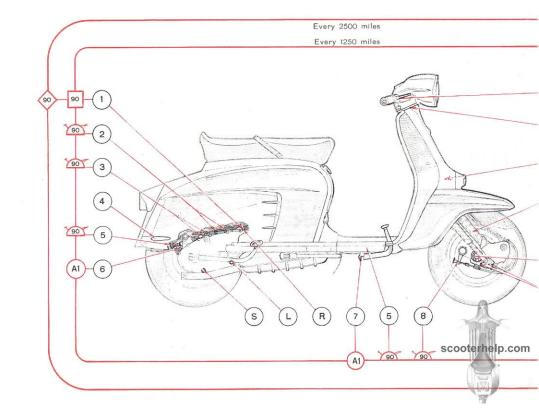
1 - oil filler plug 2 - oil level plug 3 - oil drain plug

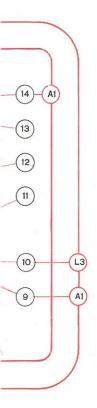
When washing the bolt with water, protect the suction hose under the saddlednerselb.com to avoid water wetting suction box and filter cartridge.

WIRING DIAGRAM









LUBRICATION DIAGRAM

PERIODIC LUBRICATION - (1) Crankcase: change oil after first 900 miles (1500 km) using BP Energol Gear Oil SAE 90. (2) Gear change knuckles, twin lever. (3) Clutch and gear change knuckles. (5) Rear brake cam pin. (7) Rear brake pedal pin. (8) Front brake knuckles. (9) Speedometer drive box. (10) Front wheel bearings. (11) Front brake cam pin. (15) Levers and controls on the handlebar: lubricate end cylinders of the clutch and brake cables, throttle and gear control drive box on knuckles.

LUBRICATE THESE PARTS WHEN ASSEMBLING SCOOTER AFTER OVERHAUL

- 1. Part (2), (3), (5), (8) should be lubricated with BP Energrease A1.
- Steering ball bearings, parts (13) (14) should be lubricated with BP Energrease L3.
- Side panel hooks (4) and handlebar control lever knuckles (15) should be lubricated with BP Energrease A1.
- Front suspension helical springs (12) should be smeared with BP Energrease A1.
- Introduce a little BP Energrease A1 in control cable coating before mounting wires.

90 means BP Energol Gear Oil SAE 90. A1 means BP Energrease A1. L3 means BP Energrease L3. R = oil filler plug. L = oil level plug. $\bf S$ = oil drain plug.



When the scooter remains out of use for some time:

- wash and dry carefully as above;
- drain all petrol from tank and carburettor;
- clean tank and carburettor filters;
- unscrew spark plug, insert few drops of engine oil, rotate engine by hand two or three times to ensure a protective oil film in cylinder barrel. Replace spark plug;
- coat with anti-rust grease all non-painted parts;
- lift machine off the ground by placing blocks carefully under frame, tyres should not reach the floor;
- clean and deflate tyres;
- cover machine.

TROUBLE CHART A GUIDE TO ASSIST IN THE TRACING AND RECTIFYING COMMON FAULTS

Engine fails to start, or stops immediately

Irregular flow of fuel to the carburettor

clean fuel lines and filters; clean out jet.
close fuel tap, open throttle and endeavour
to kick start. Or, unscrew and dry out spark
plug, replace plug and kick startstheoree plug.com
have it replaced at Service Agent.

Damaged carburettor float

Ignition faults

(If current is reaching H.T. Lead)

- dirty spark plug

- electrodes non adjusted or worn

- faulty spark plug

(If current does not reach H.T. Lead) - contact breaker points faulty

- Flywheel magneto or H.T. coil circuits

shorting

unscrew and clean.

adjust to 0.020" - 0.025" (0.5-0.6 mm).

replace with a new one.

take machine to Authorized Service Agent.

take machine to Authorized Service Agent.

Engine knocking

Incorrect mixture

Pre-ignition

Ignition too far advanced

draw out and replace with correct fuel mix-

ture.

clean spark plug. Decarbonise cylinder

head

see Authorized Service Agent.

Engine misfires

Irregular flow of fuel to the carburettor Spark plug electrodes gap too wide Dirty spark plug Contact points dirty or not adjusted

check and clean out fuel passages.

re-adjust to correct gap. unscrew and clean out.

scooterhelp.com

clean and adjust gap between points.

Explosion in carburettor

Pre-ignition due to excessive overheating of spark

plug change spark plug for one of a higher heat

range.

Carbon deposits on spark plug clean out spark plug.

Loos of power or excessive overheating

Weak mixture adjust by closing slightly the carburettor air

screw.

Incorrect timing adjust timing. Take machine to an Authoriz-

ed Service Station.

Exhaust port or silencer partially obstructed

Cylinder head loose

clean out port or silencer. tighten cylinder head nuts.

MAIN FEATURES

Overal length		,			7				71"	(1800 mm)
Overall width									271/2"	(700 mm)
Overall height		10	•						40"	(1030 mm)
Ground cleara	nce		10.00					*0	$6^{1}/2''$	(165 mm)
Wheel base					*				51"	(1290 mm)

Central frame in steel tube.

Bodywork in pressed steel sheet.

Front suspension by means of trailing links, carrying two helical springs.

Scooternep.com
Rear suspension, swinging engine unit with shock absorber carrying two helical springs.

Cavalletto											а	due zampe				
Peso a vuoto in ordine di r	narcia											118 kg circa				
	apacità serbatoio															
Velocità massima												,1 It 6 km/h				
Consumo (secondo norme	CLIN	41										.3 It ogni 100 km				
		,	05.0	1							_	,or ogni rookin				
Pendenze superabili:	in 1															
	in 2)a _	21 0	/o												
	in 3	3ª -	13 0	10												
	in 4	a -	7 0	/o												
Motore																
monocilindrico a due temp	i roffr	244	ato	in o	orro	nto	d'ai	in f	0170	to						
	Tallit	suu	alu	111 6	one	inte	u ai	ia ii	JIZa	ıa.						
Alesaggio		٠		•	18	•						52 mm				
Corsa				•								58 mm				
Cilindrata		•										123 cc				
Rapporto di compressione												1:8				
N. giri/1' alla potenza mas												5.500				

Avviamento Carburatore

Potenza massima.

Lubrificazione .

Vaschetta centrale - DELL'ORTO SH 1/20 - filtro a cartuccia filtrante incorporata nella scatola di aspirazione.

Regolazione carburatore:

₩25

7,12 CV

a miscela

a pedale

— getto minimo					•	14	¥	12	21	45
 getto starter 					8.50					50
Accensione										

a volano magnete. Bobina A.T. esterna. Candela g.t. 240 (scala Bosch) tipo a filettatura lunga 18 mm. Anticipo accensione fisso.

Frizione

a dischi multipli in bagno d'olio.

Trasmissione

a catena.

Cambio

a 4 velocità. Tipo a ingranaggi sempre in presa alternativamente calettati sull'asse posteriore.

Rapporto giri albero motore/giri ruota posteriore:

1ª velocità		200		*		*	1/15,34
2ª velocità							1/10,73
3ª velocità							1/ 7,97
4º velocità	100	-	10	12			1/ 6.13

Ruote e freni

Ruote: intercambiabili.

Tipo di cerchio: in lamiera stampata smontabile in due metà.

Freni: meccanici ad espansione. Misura pneumatici: 3,50 — 10.

Pressione pneumatico anteriore: 0,9 kg/cm².

Pressione pneumatico posteriore (solo guidatore): 1,25 kg/cm².

Pressione pneumatico posteriore (guidatore e passeggero): 2,25 kg/cm².



Electrical equipment

The electrical equipment is fed directly by the six-poles flywheel magneto with a rated power of 27 Watt.

The armature windings of the flywheel are made out of 5 coils: 3 of them are independent, 2 are connected in series, this according to the apparatus characteristics and utilization circuits concerned.

The 3 independent coils feed the ignition circuits (green), the city lights ones (violet), the stopping light ones (rose).

The 2 connected coils feed the warning horn circuits and the high and low beam circuits.

Bulbs

				Characteristics	
Position	Use	No.	Electrical data	Bulb	Socket
Head lamp	dazzle and anti-dazzle light	1	6 V - 25/25 W	Spherical	BA 20 d
Head lamp	pilot light	1	6 V - 5 W	Festoon $\phi = 11 \text{ mm}$ lenght = 39 mm	S 8,5/9,5
Speedometer	speedometer light	1	12 V - 3 W	Cylindrical	BA 9 s
Rear light	number plate light/stop light	1	6 V - 3/15 W	Spherical	BAYclodterhelp.com



foreign



organization

scooterhelp.com

EUROPA

Europa Occidentale

AUSTRIA - DAS KLEINE AUTOHAUS Mueliner Hauptstrasse 33-36 - SALZBURG - telef. 4919.

se 33-36 - SALZBURG - telef. 4919.

BELGIO-LUSSEMBURGO - NECTO S.A. 45, Rue du Lac BRUXELLES 5 - telef. 488434 - 488472.

DANIMARCA - VILH. NELLEMANN A/S Vestergade 55-67 - AARHUS - telef. 34100.

FINLANDIA - WIHURI YHTYNA OY AUTOLA Kaivokatu 10, P.O. Box 25 - HELSINKI - telef. 10351.

FRANCIA-MONACO - LAMBRETTA S.A.F.D. Socieété Anonyme Française de Distribution, Rue Octave Mirbeau 37/39 - PARIS XVII - Telef, Galvani 6340.

GERMANIA (Rep. Fed.) - ZWEIRAD UNION Nopitschstrasse 70 - NUERNBERG - telef. 661321. INGHILTERRA-IRLANDA-GIBILTERRA - LAMBRETTA CON-

INGHILTERRA-IRLANDA-GIBILTERRA - LAMBRETTA CON-CESSIONAIRES Ltd. Trojan Works, Purley Way - CROY-DON, Surrey - telef. Municipal 2499.

GRECIA - AR. ZEIS S.A. Via Marni e 9 Averof Street -ATENE telef. 535123 - 535282.

MALTA - MIZZI BROTHERS Ltd. 283, Antonio Bosio Street MSIDA - telefono Sliema 1180-1724.

NORVEGIA - LAMBRETTA A/S Bygdoy Allé 60 - OSLO - telef. 563097.

OLANDA - J. LEONARD LANG'S Automobielbedrijven N.V., Stadhouderskade 114 E - AMSTERDAM - telef. 719744.

PORTOGALLO - U.T.I.C. - UNIAO DE TRANSPORTADO-RES PARA IMPORTAÇÃO E COMMERCIO Lda. Av. Infante D. Henrique Lote 11, Cabo Ruivo - LISBOA 6 telef. 33171.

SPAGNA - LAMBRETTA LOCOMOCIONES S. A. Apartato 137 - EIBAR - telef. 73237.

SVEZIA - LAMBRETTA A. B. Nya Ullevi 24 - GOTEBORG - telef. 158300 - 158301 - 158331. HALMSTAD BIL-OCH MOTOR A/B-HALMSTAD. SVIZZERA - CILO S. A. - Rue du Petit Rocher 6 - LAU-SANNE - telef. 021-247722.

TURCHIA - ARCELIK A. S. Sütlüce, Karaagaç Caddesi Nº 2-4 - HALICIOGLU-ISTANBUL - telef. 49440.

Europa Orientale

ALBANIA - MAKINAIMPORT - TIRANA

CECOSLOVACCHIA - MOTOKOV ENTREPRISE Tr. Dukelskych Hrdinu 47 - PRAGA 7 - telef. 239240-9/325.

GERMANIA (Rep. Dem.) - DIA TRANSPORT MASCHINEN Mohrenstrasse 58 - BERLIN W. 8.

POLONIA - MOTOIMPORT - UI. Novy Swiat 11/13 - VAL-SAVIA - telef. 85071.

ROMANIA - TECHNOIMPORT Str. Doamnei, 5 - BUCA-REST.

RUSSIA - AUTO EXPORT Smilenskaja p. 32/34 - MOSCA G-200 - telef. 442848.

UNGHERIA - MOGURT Postfach 249 - BUDAPEST 62 telef. 228422.

AFRICA

Africa Mediterranea

MAROCCO - FORGES DE BAZAS Rue de Bazas 31 P Box 2094 - CASABLANCA - telef. 42523.

ALGERIA - LE STAND DE LA MOTO ET DU SCOOTER 54
RUE ROVIGO - ALGER.
EGITTO - THE GENERAL ORGANIZATION FOR EXACUTED.

TING THE FIVE YEAR INDUSTRIAL PLAN, P.O.B 1036, 6, Knalil Agha Street - GARDEN CITY (Cairo).

- LIBIA GENERAL OVERSEAS LIBICA SPA, 251 Giaddat O. Muktar P.O.B. 306 TRIPOLI telef. 41958 42356.
- TUNISIA SOCIETE TUNISIENNE D'EXPANSION ECONO-MIQUE ET INDUSTRIELLE S.T.E.E.I. 40, Rue Lavigerie -TUNIS - telef. 245486.

Africa Occidentale

- CAMEROUN MOTOCAM S.a.r.I., B.P. 5039 R. C. 2543 DOUALA telef. 3294.
- CONGO SEDEC MOTORS, B.P. 1037 LEOPOLDVILLE (Congo).
- COSTA D'AVORIO ETABLISSEMENT JEAN ABILE-GAL S. A. 13, av. Houdaile, B. P. 98 ABIDJAN telef. 35-65.
- **DAHOMEY** J. WALKDEN and C. Boîte Postale 24 CO-TONOU.
- GABON S.C.I.G. Société Commerciale et Industrielle du Gabon, Boîte Postale 164 - LIBREVILLE.
- GHANA GHANA NATIONAL TRADING CORP., P. O. Box 1524 ACCRA telef. 64308.
- GUINEA REP. LES CYCLES DE GUINEE B.P. 1139 CONAKRY.
- GUINEA SPAGNOLA MARTINEZ HERMANOS Ltda, Avenida Rodriguez y Hava Apartado 42 BATA.
- LIBERIA UNITED LIBERIA RUBBER CORP. Randall Street, P.O. Box 51 MONROVIA.
- MADEIRA LEACOCK AND c.ia Ltda. Caixa Postal 24 FUNCHAL.
- SENEGAL MAUREL FRERES S.A. 3, Rue Descemet DAKAR.
- NIGERIA LEVENTIS MOTORS Ltd. Private Mail Bag 1013 EBUTE METTA/LAGOS telef. 45011/12/13.
- SIERRA LEONE THE UNITED AFRICA COMPANY OF. SIERRA LEONE Ltd, Motor Division, P.O. Box 418 FREETOWN.
- TOGO THE UNITED AFRICA COMPANY Boîte Postale 3 54- LOME.

Africa Orientale

- ERITREA ETHIOSTOCK Ltd. Av. Iteghé Taitù 48-50, P.O. Box 1091 ASMARA.
- KENIA, TANGANICA, UGANDA, ZANZIBAR F. BOERO ND Co. (E.A.) Ltd. Consular House, Coronation Av., P.O. Box 30499 - NAIROBI - telef. 23886/87.
- SEYCHELLES ISLAND KIM KOON AND Co. Ltd. 493, Market Street, P.O. Box 36 - VICTORIA, MAHE.
- SOMALIA S.I.C.A. S.p.A. Casella Postale 23 Mogadiscio telef. 159.
- SOMALIA FRANCESE ANCIENS COMPTOIR RIES Boîte Postale 106 DJIBOUTI.
- SUDAN ABDELMONEIM MOHAMED Cod. Ltd., P.O.B. 599 - KHARTOUM.

Africa del Sud

- ANGOLA TRAVASSOS & JORGE Ltda. Caixa Postal 464 - LUANDA.
- FEDER, RODESIA e NYSSALAND INCAR (PVT) Ltd. 44, Union Street - SALISBURY.
- MAURITIUS IS ADAM & CO. Ltd. 1, Queen Street P.O.B. 53 PORT LUIS.
- UNIONE SUD AFRICANA, AFRICA S. W., MOZAMBICO -LAMBRETTA SALES (Pty) Ltd. - 206, Commissioner Street P.O.B. 7577 - JOHANNESBURG - t. 224768/234800.

ASIA

Medio Oriente

ADEN - PAUL RIES AND SONS (ADEN) Ltd. - Aden telef. 3841-2-3. scooterhelp.com

ARABIA SAUDITA - SAMI KUTBI AND BROTHERS, P.O.B. 247 - JEDDAH - telef. 3039.

- BAHRAIN (Golfo Persico) AHMED SAYD HASHIM AL GHARABALLY, P.O. Box 191 - MANAMA - tel. 3852.
- CIPRO G. TH. PIERIDES ND SON Ltd. 42-44 Phaneromeni Street, P.O. Box 9 NICOSIA telef. 2834.
- GIORDANA TABARI ORGANIZATION P.O. Box 1540 AMMAN.
- IRAN NEMAY Co. Ltd. Avenue Saadi, Passage Saadi -TEHERAN.
- ISRAELE VE-SRA ISRAEL VEHICLE TRADING Co. 25, Derech Petach Tikvah, P.O. Box 4659 - TEL AVIV telef. 67667.
- KUWAIT BARRAK ABDULMOHSIN ALAQIL, P.O. Box 533 - KUWAIT - telef. 2824.
- LIBANO BRAHIM R. AUDI Boîte Postale 316 Rue Patriarche Hoyek 11 BEYROUTH telef. 230731.
- SIRIA ETABLISSEMENT ESTEFANE ET Cie. Rue 27 Mai Boîte Postale 415 DAMAS telef. 19524.
- TRUCIAL STATES GEEBEE TRADING COMPANY, P.O. Box 56 DUBAI telef. 9413.

Nord Asiatico

- CINA CHINA NATIONAL MACHINERY IMPORT AND EX-PORT CORPORATION - Erh Li Kou, Hai Chiao - PE-KING.
- COREA ITALIAN TRADING OFFICE Room. 508, Bando Building SEOUL telef. (2) 4263.
- FILIPPINE NATIONAL MERCHANDISIN GCORPORATION, P.O. Box 134 3111, Nagtahan St. MANILA t. 64576/7/8.
- FORMOSA YUE LOONG MOTOR COMPANY Ltd. 16, Sin Yang Street ? TAIPEI, TAIWAN - 10 CGRA - telefono 31434-31437.
- GIAPPONE BALCOM TRADING Co. Inc. Central P.O. Box 176 FUKOKU BUILDING No. 2-2. Uchisaiwal-cho CHIYODA-KU. TOKYO telef. 591-0945, 591-0946.

- HONG KONG-MACAO NATIONAL MOTORS 116, Waterloo Road KOWLOON, HONG KONG telef. 822331/32.
- OKINAWA OKINAWA LAMBRETTA MOTORS Co., Yamashiro Building 183-1 - YAFUSO, URASOE - telefono099,3203.

Penisola Indostana

- CEYLON COLONIAL MOTORS Ltd. 297, Union Place, P.O. Box 349 COLOMBO telef. 3342-3-4.
- INDIA, NEPAL, BUTHAN, GOA AUTOMOBILE PRODUCTS OF INDIA Ltd. Agra Road - BHANDUP-BOMBAY 78 telef. 67481.
- PAKISTAN WAZIR ALI ENGINEERING Ltd. West Wharf, P.O. Box 5262 KARACHI telef. 33293-32036.

Sud-Est Asiatico

- CAMBOGIA UNION COMMERCIALE INDOCHINOISE ET AFRICAINE, 25, M.V.P.B. Norodem - PHNOM-PENH. B.P. 236 - telef. 2097.
- INDONESIA N.V. BINA 49 Djalan Raya Krekot Bunder - DJAKARTA.
- LAOS UNION COMMERCIALE INDOCHINOISE ET AFRI-CAINE - SAIGON - VIETNAM - telef. 5570.
- MALESIA, NORD-BORNEO BORNEO MOTORS (SINCA-PORE) Ltd., 70, Orchard Road, P.O. Box 796 - SINGA-PORE - telef: 27771.
- TAILANDIA BERLI, JUCKER AND Co. 11,36, New Road P.O. Box 173 - BANGKOK - telef. 33921. scooterhelp.com
- VIETNAM VINACO S. A. 35, Rue Phu-Kiêt, B.P. 409 SAIGON.

OCEANIA

- AUSTRALIA-TASMANIA LAMBRETTA DISTRIBUTORS (PTY) Ltd. 59. William Street - SYDNEY - telef, FA 9041.
- NUOVA CALEDONIA SOCIET DE ROUVRAY 11, Avenue Jean Jaurès - NOUMEA - telef. 2440.
- ISOLE CAROLINE YAP TRADING COMPANY YAP.
- ISOLE MARIANNE CYCLE CENTER INC. P. O. Box 805 - AGANA (Guam).
- NUOVVA GUINEA AUSTRALIANA PACIFIC PRODUC-TION (RABAUL) Ltd., Band A. Building, Park Street -RABAUL.

PACIFIC PRODUCTION Ltd. P. O. Box 25 - PORT MO-RESBY.

- NUOVA ZELANDA P. COUTTS AND COY Ltd. GREY LYNN, 164-170, Great North Road, C. P. O. Box 3471 -AUCKLAND W. 2 - telef, 14099.
- THAITI ETS. MARCEL LASSERRE, Avenue Georges Clémenceau. Boîte Postale 487 - PAPEETE.

Centro America

BAHAMAS - BAHAMA ENGINES Ltd., East Bay Street, P. O. Box 1658 - NASSAU 1 telef. 8636.

AMERICA

Nord - America

- ST. PIERRE-MIQUELON S.O.R.A.N.D. 1 B. SERIEUL -L. ANDRIEUX ET Cie. - SAINT PIERRE ET MIQUELON.
- U.S.A.-CANADA INNOCENTI CORPORATION LAMBRET-TA DIVISION, 31-17, 38th Avenue - LONG ISLAND CI-TY, NEW YORK - telef. Empire 1-2455.

- BERMUDE THE BERMUDA MOTOR AND CYCLE ACC. Co. Ltd., The Lucas House - HAMILTON - tel. 1-3186/87.
- CUBA TRANSIMPORT, Apartado 6665 Monserrate 261 -LA HABANA.
- EL SALVADOR FREUND S. A., Apartado Postal 82 -SAN SALVADOR - telef, 1100 e 7700.
- GIAMAICA G. B. ATTECK, 26, Halfway Tree Road Kingston 5 - telef 6-7195.
- GUADALUPA SOCIETE ANONYME GARD, 18. Rue Frébault - POINTE DE COMPTOIRS BOREL ET GEA PITRE - telef, 156.
- HONDURAS SYRE, Apartado 107 TEGUCIGALPA.
- PANAMA SPARTON S. A., P. O. Box 3415 26-109 Central Av. - PANAMA - telef. 5-1827.
- REPUBBLICA DOMINICANA HAÍTI GUILLERMO A. RISK G., Emilio Prud - homme 4, P.O.B. 213 - SAN DOMINGO - telef. 2-5722.
- BARBADOS-GRENADA TRINIDAD-TOBACO F. T. FAR-FAN AND SONS Ltd., 30, St. Vincent Street - PORT OF SPAIN - telef, 35990-31758.

Sud - America (Nord)

- COLOMBIA AUTOTECNICA COLOMBIANA Ltda., Apartado Aereo 1066 - MEDELLIN - telef. 58-800.
- ECUADOR NEGOCIOS I REMATES UNION C.A. -N.E.R.U.C.A., Casilla N. 4594 - GUAYAQUIL.
- GUAYANA BRITANNICA THE AUTO SUPPLIES Co., 30 Hadfield and Lombar Streets, P.O. Box 1 and 50 GEORGETOWN - telef, C 2406/7.
- GUAYANA FRANCESE COMPTOIR COMMERCIALE LIBRI, Rue L. Becker, P.B. 151 - CAYENNE -steles
- GUAYANA OLANDESE HANDELMAATSCHAPPJI I. FER-NANDES AND SON N. Y. P.O. Box 1834 - PARAMARICO - telef. 3445.

PERU' - NIZZOLA and Co. - Cara - baya 801, Casilla 907 - Edificio Encarnacion - LIMA - telef. 72294.

VENEZUELA - SOCIEDAD INDUSTRIAL DE AUTOMOTO-RES Y ARTICULOS TROQUELADOS S. A., Av. L. da Vinci - Colinas de Bello Monte, Edificio Pigalle Of. 92, Apartado 6847 - CARACAS - telef. 724054-724235.

Sud - America (Sud)

ARGENTINA - SIAMBRETTA S. A., Molinedo 1600 - AVEL-LANEDA - BUENOS AIRES. BOLIVIA - GINO CATELANI - YACUIBA.

BRASILE - LAMBRETTA DO BRASIL, Rua 24 de Maio 203 - 9º andar, Caixa Postal 6954 - SAN PAOLO - telefono 33-9181.

CILE - E.M.S.S.A., Avenida Bulnes 94, Casilla 13399 -SANTIAGO - telef. 82333.

PARAGUAY - GONZALEZ ODDONE, Esq. Caballero y Azara - ASUNCION - Casilla de correo 617 - telef. 6468-4326.

URUGUAY - SIAM TORQUATO DI TELLA S. A., Avenida Uruguay 1124 - MONTEVIDEO - telef. 89681-2-3-4.



ITALIAN THE BETTER ORGANIZATION

AGRIGENTO - Ditta SALVATORE CAPIZZI - Via Gioeni n. 135.

ALBENGA - Ditta PETRUCCI SPARTACO - Via Trieste - tel. 50-836.

ANCONA - Cav. ALBERTO BETTITONI - Via Giannelli, 1 - tel. 24-947.

ANCONA - Ditta MARIOTTI L. - Via C. Colombo, 104.

AOSTA - Ditta NALE MARIA & NALE ANGELO - Via Xavier de Maistre, 20 - tel. 21-13.

AREZZO - LUIGI AGNELLI - Via Garibaldi, 109 - tel. 25-24.

ASCOLI PICENO - « ASCO » ASCOLANA SCOOTER di Ferruccio Petracci - Via della Repubblica, 27 - tel. 35-77.

ASTI - Ditta F.IIi TORELLO - Corso Dante, 56.

AVELLINO - GIUSEPPE IAPICCA - Via Circumvallazione - Palazzo Criscintini.

AVEZZANO - Ditta F.IIi BIANCHI - Piazza Torlonia, 30.

BARI - L. SCOOTER S.n.C. - Via Piccinni, 193 - t. 10-828.

BARLETTA (Bari) - NUNZIO DI LEO - Via Carso, 4 - tel. 10-67.

BASSANO DEL GRAPPA (Vicenza) - BERTI SERGIO E MARIO - Via Verdi, 27 - tel. 23-532.

BELLUNO - BRANDASILE SILVANO - Via Feltre - t. 47-49.

BENEVENTO - VINCENZO PERRIELLO - Piazza Tribunale

BERGAMO - MASSIMO MASSERINI - Via A. Maj, 14 - tel. 37-326.

BIELLA - M.A.B. - Via Cottolengo, 24.

n. 2/3 - tel. 19-73.

BOLOGNA - C.I.S.A. S.r.I. - Via Pietramellara, 27.

BOLZANO - S. A. MOTOR S.p.A. - Piazza Mazzini, 30.

BORGOMANERO (Novara) - SAVOINI GIUSEPPE & FIGLI - Corso Sempione, 35 - tel, 81-494.

BRESCIA - BRESCIA MOTORI di SALA & POLVEROSI - Via Luigi Apollonio, 17/A - tel. 50-051/2.

BRINDISI - OC.RA. - Via Appia, 21.

BUSTO ARSIZIO - MARIO MARA - Via Magenta, 48.

CAGLIARI - IN.CO.SA S.r.l. - Via Dante, 105 - tel. 49-42.

CALTAGIRONE - GIACOMO GATTUSO - Via Princ. Umberto, 147-149 - tel. 14-31.

CALTANISSETTA - ANTONIA COSENTINO IN MILITELLO - Corso Umberto, 127 - int. 30-41.

CAMPOBASSO - NICOLANTONIO MUCCIACCIA - Via Zurlo, 16/18 - tel. 24-109.

CARPI (Modena) - COMMISSIONARIA LAMBRETTA CAR-PI S.r.l. - Via Ciro Menotti, 2 - tel. 61-787.

CARRARA - BATTISTA PIERI - Via Roma, 36/B - t. 29-84.

CASALE MONFERRATO (Alessandria) - Ditta CURINO TERESIO - Via A. Sobrero, 11 - tel. 43-24.

CASERTA - MARIO MASULLO - Via Roma, 25-27-29.

CASTELLAMMARE DI STABIA (Napoli) - GARAGE OMNIA di F. INGENITO - Piazza Stazione Circumvesuviana tel. 10-57.

CATANIA - S.V.A.M. di A. Messina & C. - Viale Vitt. Venerato, 189/195. Scooterhelp.com

CATANZARO - S.C.A.M. di DE PAOLA e C. - Via Al De Gasperi - Palazzo CEM.

- CECINA (Livorno) LUIGI VENTURI C.so Matteotti, 96 tel. 73-030.
- CESENA (Forli) Cav. ANTONIO GIACOMONI & F. S.n.c. Via Battisti, 50 tel. 21-352.
- CHIAVARI (Genova) BOGGIO DOMENICO Piazza N.S. Dell'Orto, 8 - tel. 25-04.
- CIVITAVECCHIA (Roma) LAMBRETTA SPORT di Trumpy Ugo - Via Traiana, 41/43.
- COMO Rag. MARIO DE MARTINI Via Napoleone, 4 tel. 28.799.
- COSENZA GIOVANNI GALLO Via Montesanto, 11.
- CREMONA LAMBRETTA CREMONA di MASI MARIO Via Trento Trieste, 132/134 - tel. 29.492.
- CUNEO S.n.C. AUTOCUNEO di GARRO GIUSEPPE Via Statuto, 6.
- DARFO (Brescia) ANDREA ZOPPETTI Via Marconi, 16 tel. 34.
- DOMODOSSOLA (Novara) SBARDELLATI LUCIANO Corso F.III di Dio. 19 tel. 22-52.
- ENNA LIBORIO BRUNO & C. Piazza Neglia, 3 t. 13-95. ERBA (Como) - CARLO VALSECCHI - Via Milano, 2 -
- ESTE (Padova) VENDA EUGANEA Depositi e Rappresentazione S.r.l. Via S. Rocco, 22 tel. 55-04.
- FAENZA (Ravenna) S.I.M.M.A. S.r.I. P.zza Ponte Lamone.
- FERRARA Dr. GULINATI C. Via Bologna, 138 t. 82-184. FIRENZE - Ditta SERGIO PRESENTI - Via Cimabue, 16 -
- tel. 63-349.

 FIRENZE GARAGE ZANIRATTI di FRANCO ZANIRATTI
 Viale F.Ili Rosselli. 55 tel. 45-341.
- FOGGIA DAUNIA MOTORI di ENZO ZAVATTA Via Capozzi, 9/11/13.
- FOLIGNO (Perugia) PAOLO NEGRI Corso Cavour, 16.

- FORLI' FRATELLI BAGNOLI Viale Vitt. Veneto, 31 tel. 22-084.
- FORMIA (Latina) OFFICINA GARAGE TATTA Via Vitruvio, 115 tel. 21.041.
- FROSINONE FRATELLI CORVI Via Mazzini, 34/B.
- GALLARATE (Varese) FRANCO NOSEDA Via Cattaneo, 16/A - tel. 20-139.
- GENOVA S.r.I. VINELLI & C. Piazza Dante, 59/61 r tel. 561-473.
- GENOVA-SAMPIERDARENA PARODI & C. S.a.S. Via F. Avio, 42/r.
- GROSSETO FARMA ARRETI & SALOMONI E. Via Ximenes, 40.
- IMOLA (Bologna) CREMONINI ENZO Via Emilia, 308 tel. 32-62.
- IVREA (Torino) GUIDO ENRIELLO Via D'Azeglio, 38 tel. 41-81.

 LANCIANO (Chieti) LUIGI MERCADANTE Corso Trento
- e Trieste, 98 tel. 71-05.
- L'AQUILA CESARE FIAMMA Corso Federico II, 25.
 LA SPEZIA S.n.C. COZZANI & ROSSI Piazza Caduti della Libertà, 6.
- LATINA BODEMA S.r.I. Corso della Repubblica, 110.

 LECCE VINCENZO TURCHIULI V.a delle Anime, 8.

 LECCO (Como) SPREAFICO ROMANO C.so C. Alber-
- to, 14 tel. 24-750. LIVORNO - S.p.A. A.C.A.M. - P.zza D. Chiesa, 52/59 -
- LIVORNO S.p.A. A.C.A.M. P.zza D. Chiesa, 52/59 tel. 34-601.
- LODI (Milano) GIORGIO ESPOSTI Viale Milano, 47 tel. 30-43.
- LUCCA GIOVANNI MEI di NELLO MEI & FIGLI S.n.C. Via Castruccio Castracane, 162/B.
- LUGO (Ravenna) MUCCINELLI BRUNO Via Bruno Scoole nel p.com
- MANTOVA ALDO MINGHETTI Via Princ. Amede 26-1 tel. 59-15.

tel. 61-470.

- MASSA Ditta GIUSEPPE FRASSON Via Palestro, 11.
- MERANO (Bolzano) MARIO MOCHI Via Carducci, 10/12 tel. 26-330.
- MESSINA ALESSI & MAUGERI S.r.l. C.so Vitt. Emanuele, 49/50.
- MESTRE AUTOLAMBRO S.a.S. di A. FORNARO & C. C.so del Popolo, 7.
- MILANO LAMBRO MOTORI S.p.A. V.le F. Testi ang. via Masaniello, 89 - SESTO S. GIOVANNI (Milano) telefono 24-79-660 - 24-79-674.
- MILANO MILANO SCOOTER S.r.l. Via Paullo, 11 tel. 580-670.
- MODENA MOTORICAMBI BARBIERI Viale Trento Trieste, 31/A.
- MONDOVI' (Cuneo) AIRALDI STEFANO Via Cottolengo, 14.
- MONFALCONE (Gorizia) MARIO PERIN V.Ie S. Marco, 76
- MONZA (Milano) GHEFER & C. S.N.C. Via C. Alberto, 22 tel. 20-30.
- NAPOLI ITALMOTOR di GUIDO BORTOLETTO Piazza Nazionale, 95 tel. 351-325.
- NAPOLI SALVATORE SCONAMIGLIO Piazza Vittoria n. 6 B.
- NUORO RONDONI GIACOMO P.zza Vitt. Emanuele, 5 - tel. 23-24.
- ODERZO (Treviso) F.III SCARDELLATO S.A.S. Via Garibaldi, 6-12 tel. 72-100.
- ORTONA (Chieti) Ditta MARINOZZI & PIERMATTEO Piazza Vittoria, 12 tel. 72-568.
- ORVIETO F.III STORTI P.zza Repubblica, 16 tel. 31-38.
- PADOVA GIAMPIETRO TUROLLA V.Ie Navigazione Interna, 5 tel. 27.104.
- PALERMO CO.RI. S.r.I. Via Antonio Salinas, 44/54 tel. 247-083.
- PAOLA (Cosenza) CALOMINO CUSTODIO Via S. Rocco - tel. 28.

- PARMA CARLO PRADA Via Petrarca, 1 tel. 27-227.
- PAVIA MOTOAUTO di SACCHI & VISMARA S.a.S. Via Gilardelli, 2.
- PERUGIA ARTURO TAGLIAMONTE Via Cacciatori delle Alpi, 16.
- PESARO DEL MONTE PAOLO Viale Marsala, 11/13.
- PESCARA RADAR di VITTORIO LUCIANI Corso Vitt. Emanuele, 221 - tel. 22-625.
- PIACENZA MOTORAUTO S.n.c. di BERGONZI & C. -Via Roma, 21.
- PISA LIVIO DEL SEPPIA & C. Via C. Cattaneo, 1 tel. 23-025.
- PISTOIA EMPORIO DELL'AUTO C.so Vitt. Emanuele, 23 tel. 25-44.
- PONTREMOLI PINOTTI LINO Via del Seminario.
- PORDENONE (Udine) MOTOTECNICA C. Garibaldi, 42 tel. 23-22.
- PORTO SAN GIORGIO (Ascoli Piceno) PETRACCI FER-RUCCIO - Corso Garibaldi, 235/241.
- POTENZA F.III SANTANGELO Via Vaccaro, 12/14 tel. 15-12.
- RAGUSA C.A.I. Via Archimede.
- RAVENNA DITTA DE STEFANI di DE STEFANI STEL-VIO - Via Guidone, 25-27-29.
- REGGIO CALABRIA CARLO MAZZONE Via S. Caterina, 16 - 16/A.
- REGGIO EMILIA S.C.I.A.M. dei Fratelli GRISENDI Via E. San Pietro, 55 - tel. 22-676.
- RIETI ANGELETTI AGOSTINO Via Battistini, 1/c.
- RIMINI ADRIATICA SCOOTERS di Ing. F. CAVARA & S. VETTORI P.zza 3 Martiri, 45 tel. 22-879. scooterhelp.com
- ROMA S.A.R.M.A. S.r.l. Via S. Nicolò da Tolentino, 5 tel. 471-251.

- ROVEVRETO EMILIO MANICA Via Dante, 43/45.
- ROVIGO MOTOR CAMBI POLESANA di SIGOLO RINO Via Amendola, 20 tel. 49-09 Via Piacenza, 12 tel. 12-23.
- SALERNO GUIDO IANNONE
- SALO' (Brescia) GIANLORENZO SCURI Via Calsone, 12.
- SAN MARINO A. RIGHI BORGO MAGGIORE Piazza del Mercato, 129 tel. 163.
- SANREMO (Imperia) Ditta individuale LUIGI BRUZZO-NE - Corso O. Raimondo, 89 - tel. 85-477.
- SASSARI IN.CO.SA. Via dei Mille, 11/c tel. 22-156.
- SAVONA CICLI PORASSO Corso Italia, 19-21 telefono 21-926.
- SIENA SIENA SCOOTER di L. e T. VANNOCCI Via Vittoric ...manuele, 46/48.
- SIRACUSA VINCENZO D'AMICO URSO Via S. M. dei Miracoli, 39 - tel. 19-58.
- SONDRIO OTTORINO RUFFINI Via Trento, 6-c telefono 29-65.
- SPOLETO (Perugia) Ditta RUGGERO CORVELLI Via Flaminia, 24 tel. 42-43.
- SULMONA (L'Aquila) ALBERTO SACCHETTA Via Occidentale, 111 tel. 21-73.
- TARANTO JONIO MOTORI S.r.l. Via Pupino, 13 c.
- TERAMO F.III DI BONAVENTURA Via Vezzola, 6.
- TERNI GIUSEPPE BELLI Via Lungonera, 53 tel. 29-191.
- TIVOLI (Roma) BRUNO PACIFICI Viale P. Tomei, 21 tel. 30-32.
- TORINO S.p.A. AUTO TORINO Corso Principe Eugenio, 11 tel. 553-484.
- TORTONA (Alessandria) ROLANDI RICCARDO Via Emilia, 422 tel. 81-557.

- TRAPANI Ditta FONTANA PAOLO Via G. B. Fardella, 207.
- TRENTO M.A.S. Moto Auto Servizi Corso degli Alpini, 21.
- TREVIGLIO (Bergamo) O.R.V.A.M. Viale C. Porta, 8.
- TREVISO S.G.A.M. di A. COMIRATO Via S. Nicolò n. 11/13 tel. 27-121.
- TRIESTE FILOTECNICA GIULIANA S.r.l. Via Imbriani, 16 - tel. 36-613.
- UDINE NELLO BRINIS & C. Via Poscolle, 43 telefono 27-07.
- UDINE AUTOSCOOTER di OTTONE PIUSSI Via Gorghi, 5.
- VARESE C. F. BUZIO Via Orrigoni, 2 tel. 23-973.
- VASTO (Chieti) SAVERIO BACCALA' Corso Garibaldi, 123 - tel. 126.
- VENEZIA-MESTRE GIAMPIETRO TUROLLA Corso del Popolo, 3.
- VERBANIA S.n.c. VERBANIA MOTOR Via De Bonis, 11.
- VERCELLI Ditta E. TAVANTI Via Parini, 1.
- VERONA SO.VE.MO. Volto Cittadella, 18 tel. 34.580.
- VERONA S.R.A.M. Via Nizza, 1 tel. 38.383.
- VIAREGGIO (Lucca) L'AUTOMOTO s.r.l. Via Antonio Fratti, 312 tel. 44-512.
- VIBO VALENTIA (Catanzaro) ANTONIO ZOCCALI Via Luigi Razza, 30.
- VICENZA LEONE CHIARELLO Porta Padova, 82 telefono 23-646.
- VIGEVANO (Pavia) ABELE CERASTICO Via Risorgimento, 6.
- VILLA POTENZA (Macerata) GIUSEPPE TRUBB ANT R FIGLIO. SCOOTER PLANT REPORTED PL
- VITERBO Ditta FERRI ANSELMO Via Orologio Vecchio, 22/24 - tel. 26-40.

CONTENTS

Identification	÷					٠	•					Page	3	
Keys			*1	×		•	٠	٠	٠		•	>>	4	
Controls				¥		¥3	×			24	•	>>	5	
Service Instructions														
During running-in period .												>>	8	
Fuel - Fuel tank												>>	9	
Wheels												>>	9	
Brakes		*										>>	11	
Clutch			•			•						>>	12	
Headlamp adjustment					12	11						>>	13	
Luggage box and tools												>>	13	
Starting - running - stopping												>>	44	
Periodic maintenance														
Every 1.250 miles (2000 km)		20							•			"sc	ooterhelp	o.com
Every 2.500 miles (4000 km)									•			>>	16	
Cleaning of scooter	(00)	*		×	10		*	٠	*1		•	>>	t8	
													F97	

Wiring Diagram .															Page	19	
Lubrication diagram										١					>>	20-21	
When the scooter	rer	nair	ns o	ut of	use	e for	so	met	time	•	•			•	»	22	
Trouble chart - A gu	ide	to	assi	st in	tra	cing	an	d re	ectify	ing	COI	nm	on f	aults	»	22	
Main Features .										ï					»	24	
Bulbs			*			٠	•	•	•	•					»	27	
Lambretta Organisation	on			.1											>>	29	

[INNOCENTI]

SOC. GENERALE PER L'INDUSTRIA METALLURGICA E MECCANICA SCOOTE PEID.COM
MILANO ROMA NEW YORK PARIGI LONDRA CARACAS DÜSSELDORF